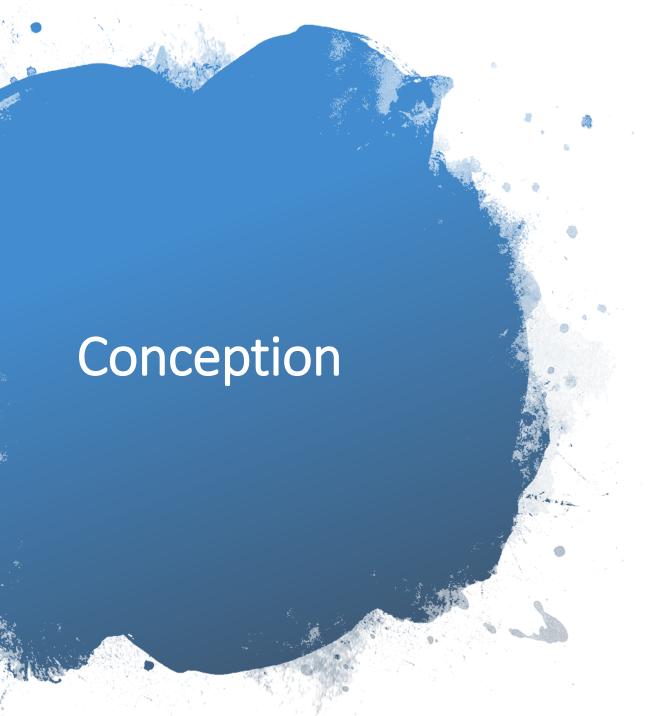
Street Lighting





- Idea born at a Council Retreat and Mayor Joe Nelson championed the project.
- ~70% of voters supported street lighting citywide.
- Design was completed by lighting engineers.
- Three separate firms confirmed 150-watt lights at a 200-foot spacing was optimal.
- Holophane was the chosen manufacturer after decorative styles were chosen by the community.
- Construction began in 2001 and the order of installation was based upon crime statistics.

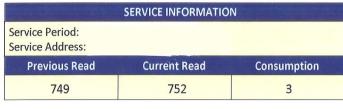


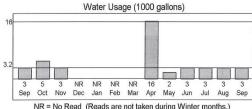


- In 1999, the City created a citywide Special Service District for street lighting.
- The City Council adopted a plan for citywide street lighting on February 22, 2000.
- Funding was finalized for the street lighting project on July 25, 2000 with the passage of a resolution that increased the Franchise Tax by 0.64% to 6.00%.
- One Equivalent Lighting Unit (ELU) → \$3.25.
- Commercial accounts: 1 ELU → 90' of frontage.
- PRDs and apartments would pay based on frontage.
- Every neighborhood was to pay for 17 years in order to retire this debt.



Sample Bill





Current

52.16

30 Days

A NON-REFUNDABLE \$15 LATE FEE is assessed to all accounts that are not paid IN FULL by the DUE DATE.

60 Days

90 Days

120 Days or More

CUSTOMER INFORM	ATION
Previous Balance:	51.16
Payments Received:	-51.16
Credits: Credit Amount:	0.00
Current Charges Due: 10/22/2018	51.16
Total Amount Due:	\$51.16
Due Date:	10/22/2018
CURRENT CHARG	ES
Water Base Rate for 3/4" meter	18.70
Water Use Tier 1 \$0.88/1000g	2.64
Water Use Tier 2 \$1.10/1000g	0.00
Water Use Tier 3 \$1.31/1000g	0.00
Water Use Tier 4 \$1.75/1000g	0.00
Sewer Base Rate	10.72
Sewer charge \$2.18/1000g	6.98
Storm Sewer	7.10
City Franchise Tax	2.77
Street Lighting	3.25
Paperless Credit	-1.00
CURRENT TOTAL	51.16

This is the street lighting charge as it appears on the utility bill. Residential accounts are billed for 1 ELU (\$3.25) per month. Non-residential accounts are billed on frontage (1 ELU/90 feet)



Challenges

1. Multi-Unit Residential Complexes

 No clear system was established for allocating ELU charges to multi-unit dwellings (apartments, condos, townhomes, etc.)

 The difficulty in managing this complex system has results in inconsistencies among multi-unit ELU charges that were identified during a recent ELU audit.

• Often these errors are associated with the number of utility accounts per building.

Ellen Circle





Challenges (cont.)

2. Non-Residential Units

- A recent non-residential ELU audit showed the complexities associated with assigning ELU charges to parcel frontage estimates.
- These inconsistencies are due primarily to the fact that 1 parcel is not typically equal to 1 utility billing account.











Example – Businesses, Parcels, and Utility Accounts

1 Mimi's Cafe

2 Barnes and Noble

3 Sketchers

4 Staples

5 Burlington Coat Factory

6 Nordstrom Rack

7 Pier 1 Imports

8 Mattress Firm

9 American Red Cross

10 Shoga Sushi Bar

11 Spherion

12 Cookie Cutters

13 Arctic Circle

14 Zao Asian Cafe

15 Blaze Pizza

16 Chevron

17 Outback Steakhouse

18 In-N-Out Burger

2470 ft.

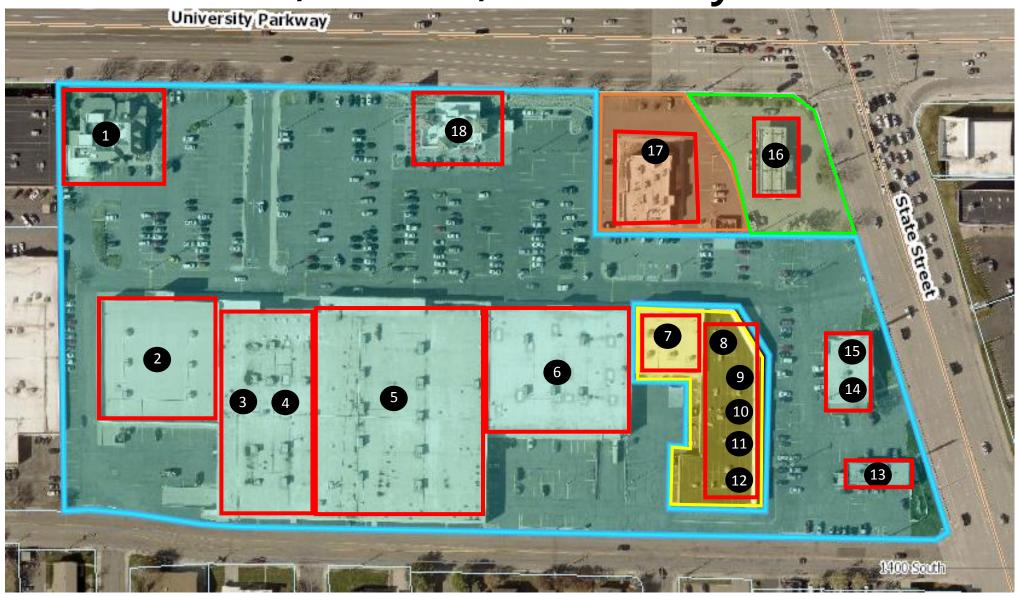
128 ft.

0 ft.

0 10

373 ft.

Individual Parcel Frontage Measurements





Current System

- 24,037 Current Total ELU Charges
 - 20,209 Residential ELU Charges
 - 3,828 Non-Residential ELU Charges
- 30,712 Residential Living Units
 - Thus, 10,503 Residential Living Units are not being directly billed for streetlight benefit



Fiscal	Franchise Tax	
Year	Re	venue (FTR)
13	\$	764,809.00
14	\$	453,000.00
15	\$	600,000.00
16	\$	660,000.00
17	\$	700,000.00
18	\$	775,000.00
Average	\$	658,801.50

Expenses

- Franchise tax revenues have been paying a large portion of street lighting expenses.
- Previous ELU revenues of \$680,000/year have been used for debt service payments of street lighting bond.
- Payment for capital expenses begin to come off in April 2019.
- Currently, franchise tax revenues are being used to pay for operations and maintenance.
- The current ELU revenue is being used to pay for the final build-out of the street lighting system.



Options

- 1. Continue with the Franchise Tax and Street Lighting Fee (status quo).
- 2. Continue with the Franchise Tax and a reduction in the Street Lighting Fee.
- 3. Eliminate the Franchise Tax contribution and reduce the Street Lighting Fee appropriately to become self sufficient.





	O&M	Capital	Total
Monthly Charge per Unit	\$2.13	\$0.21	\$2.34
Total Number of ELUs	33,544	33,544	33,544
Total Annual Revenue	\$857,385	\$84,531	\$941,916

Solution

- Equal benefit → Equal pay (by the door)
- \$2.13/ELU O&M Expenses
- \$0.21/ELU Capital Purchases
- \$2.34/ELU Total to be adjusted annually according to the CPI
- Self-sustaining Fund



Residential Impact




- Each residential living unit will be billed 1 ELU per month (\$2.34)
- Single-family Home → \$2.34 per month
- Condominium Unit → \$2.34 per month
- Apartment Unit → \$2.34 per month
- 10-plex → \$23.40 per month



Non-residential Impact





- Non-residential units will be charged for 1 ELU per month instead of paying based on frontage.
- Not all businesses have a separate utility account.
- Church → \$2.34 per month
- Business → \$ 28.08 annually (12 x \$2.34)
- When the annual business license is renewed, a street lighting fee of \$28.08 will be added.
- Businesses will no longer have a monthly fee.



Mixed-use Impact



- **Mixed-use developments** will be charged by combining the previous two methods and on a case-by-case basis.
- Example: A mixed-use development with 10 businesses and 100 apartment living units.
 - Business → \$28.08 annually (12 x \$2.34)
 - 100 Living Units → \$234.00 per month



Implementation

Neighborhood	Transition Year	
Cherry Hill	2019	
Lakeview	2019	
Geneva Heights	2019	\$3.25 to \$2.34 on
Windsor	2019	\$3.25 to \$2.34 on July 1, 2019
Orem	2019	July 1, 2019
Orem North	2019	
Suncrest	2019	
Lakeridge	2020	
Stonewood	2020	\$3.25 to \$2.34 on July 1, 2020
Sunset Heights East	2020	July 1, 2020
Orem Park	2020	July 1, 2020
Sunset Heights West	2020	
Aspen	2021	
Sharon	2021	40.00 40.00
Northridge	2021	\$3.25 to \$2.34 on
Heatheridge	2021	July 1, 2021
Sharon Park	2021	July 1, 1911
Timpview	2021	
Hillcrest	2021	\$3.25 to \$2.34 on
Cascade	2022	
Orchard	2022	July 1, 2022
Canyon View	2022	•



- Extensive audit completed on existing system
- Options for moving forward analyzed
- Multiple presentations to Utility Review Committee
- Multiple presentations to Executive Staff
- Feedback considered from all committees
- Presentation to Public Works Advisory Commission
- Presentation to the City Council





- January 2019 Public Outreach Efforts
 - Mailers, Social Media
 - Public Meetings
- February 2019 City Council meeting to adopt street lighting plan
- May 2019 City Council FY20 Budget approval
- July 2019 New fee structure starts for seven neighborhoods
- July 2020 New fee structure starts for five neighborhoods
- July 2021 New fee structure starts for seven neighborhoods
- July 2022 New fee structure starts for three neighborhoods



Questions?

